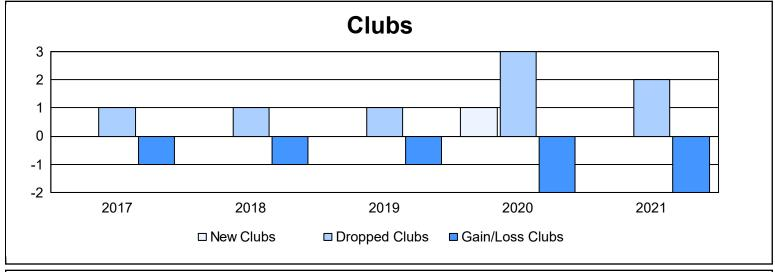
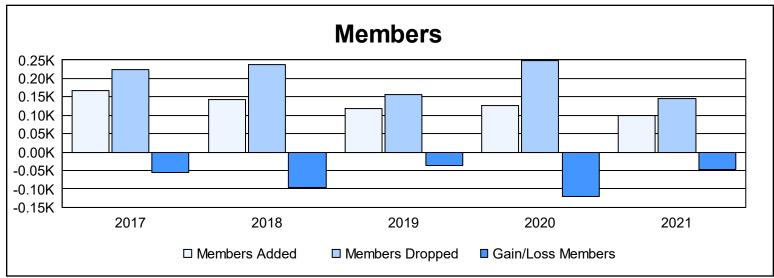
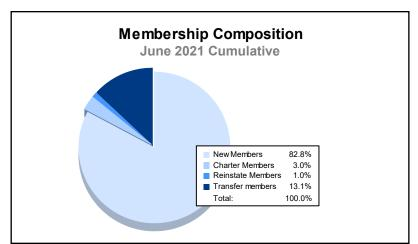
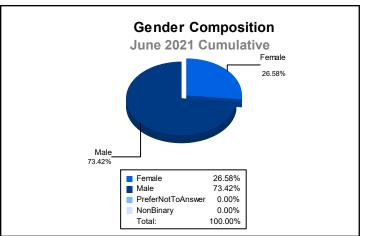
District 13 OH5 As of June 2021 Cumulative

Year	New Clubs	Dropped Clubs	Gain/ Loss Clubs	New Members	Charter Members	Reinstate Members	Transfer Members	Total Member Added	Total Members Dropped	Gain/ Loss Members
2016-2017	0	1	-1	149	1	10	7	167	223	-56
2017-2018	0	1	-1	122	1	6	15	144	239	-95
2018-2019	0	1	-1	108	0	4	7	119	156	-37
2019-2020	1	3	-2	85	24	9	9	127	248	-121
2020-2021	0	2	-2	82	3	1	13	99	146	-47
Average	0	2	-1	109	6	6	10	131	202	-71









MBR0065 Page 2 of 2 5/10/2022 2:55:41AM